

### Monthly Operations Report

September 2024

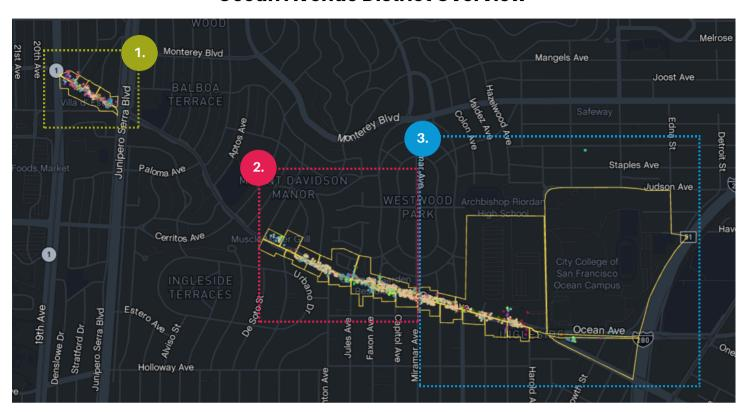


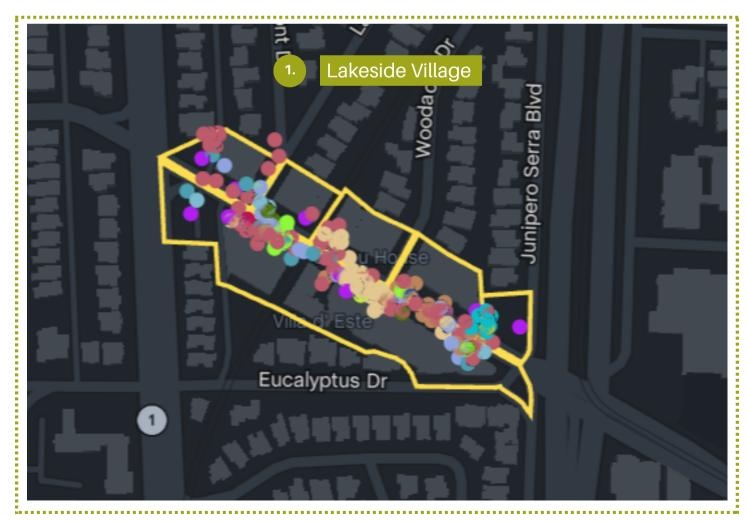
# 1,504

#### **Total Cleaning & Hospitality Tasks**

Business Checks	1,006
Sweeps	225
Trash Bag Completed	85
Code Brown	56
Bulk	52
Homeless Count	42
Graffiti	20
Tree Well Cleaning	8
Garbage Can Top Off	8
Emergency Call	2

#### **Ocean Avenue District Overview**

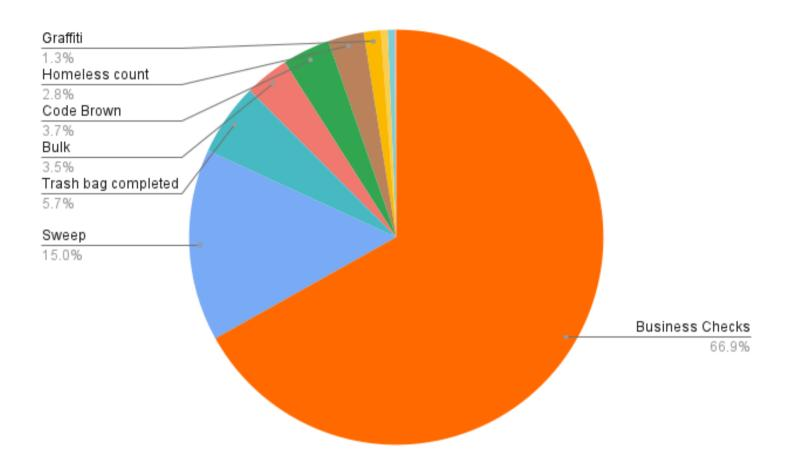








#### **Ocean Avenue District Task Chart**



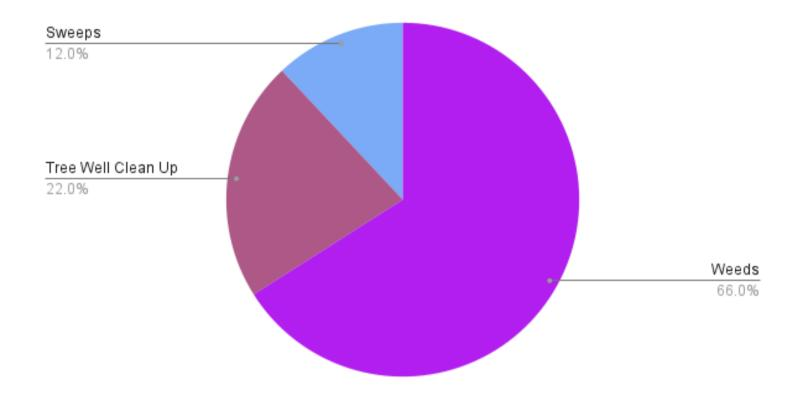
## 50

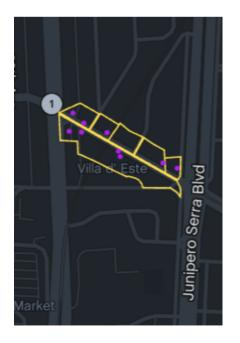
#### **Total Landscaping Tasks**

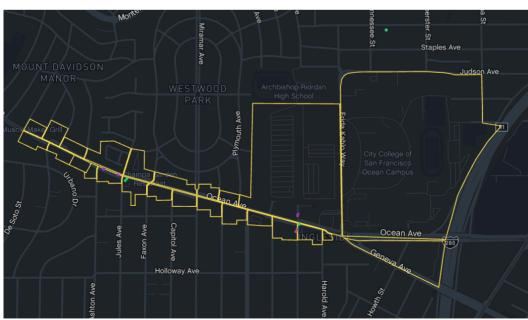
Weeds	33
Tree Well Clean Up	11
Sweeps	6
Non-Emergency	0
Emergency	0
Low Hanging Trees	0
Trash Baas Completed	0

<sup>\*</sup>Landscaping tasks completed by landscaping contractor

#### Ocean Avenue District Overview - Landscaping








#### District Sweeping









Bulk










Bulk










Tree Well Cleaning











Powered by Jia x nexstreet